

CRIMSON TRACE HEADQUARTERS • 9780 SW FREEMAN DRIVE, WILSONVILLE, OR 97070 TELEPHONE: 800-442-2406 • FAX: 503-783-5334 • CRIMSONTRACE.COM


© 2020 Crimson Trace Corporation. All rights reserved

27-2739 REV003 07/20



Instructions CTS-1250.indd 1

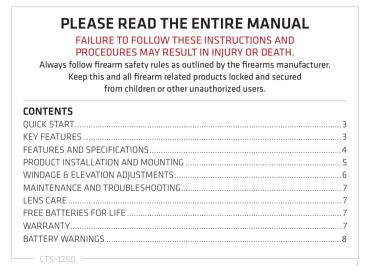
7/17/2020 9:08:25 AM



Instructions¹CTS-1250.indd 1



7/17/2020 9:08:25 AM



Instructions¹CTS-1250.indd 2

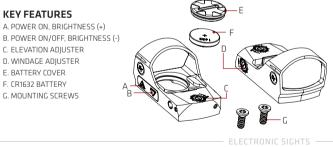


7/17/2020 9:08:25 AM

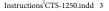


QUICK START

- Power On: With a battery installed, press either brightness adjustment button ▲▼ to power up the sight to the last used level of intensity.
- Power Off: To power down the system, press and hold brightness adjustment button ▼ for three seconds.







FEATURES AND SPECIFICATIONS

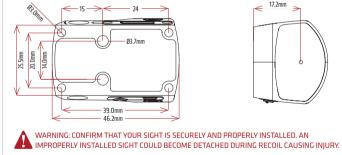
- Brightness: The CTS-1250 is user adjustable for 3 night vision and 7 daylight levels
 of brightness. Pressing the ▲ button will increase the brightness a single step until
 the maximum level has been achieved. Pressing the ▼ button will decrease reticle
 brightness until the minimum level has been reached.
- Auto Off: The CTS-1250 is equipped with intelligent power management to prolong battery life when not in use. After a period of ten hours of inactivity, the sight will automatically enter sleep mode. Pressing either ▲▼ button will wake up the sight to the previously used brightness level.
- Aiming Dot: The CTS-1250 possesses a 3.25 MOA round dot for precise aiming. This reticle is approximately 1.7" in diameter at 50 yards. Depending on brightness and ambient conditions the size may appear to change.
- Battery: The CTS-1250 is powered by a single CR1632 battery. This battery will provide most users with years of maintenance free service. Depending on reticle intensity, ambient conditions and use, battery life may vary.





PRODUCT INSTALLATION AND MOUNTING

The CTS-1250 is intended for use on handgun slides that possess provisions for miniature optics. The CTS-1250 is compatible with most accessories and interfaces based on the Docter pattern. This interface is common among many manufacturers. It is recommended that an experienced gunsmith verify this product's fit prior to making any permanent modification to your firearm. Use the following guide to insure the best fit.



ELECTRONIC SIGHTS -

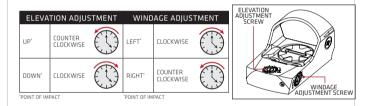
 $\mathbf{\Theta}$

Instructions¹CTS-1250.indd 5

WINDAGE AND ELEVATION ADJUSTMENTS

The CTS-1250 is fully adjustable for both windage and elevation. The adjustment screws are located on the top and right side of the sight body.

Make the necessary adjustments per the table below. Typically one turn is sufficient.



NOTE: When making sight adjustments reference your Point of Impact (POI). If your impacts are below the Point of Aim, dial UP to reach zero. For additional information visit www.crimsontrace.com.





MAINTENANCE AND TROUBLESHOOTING

The CTS-1250 requires minimal maintenance, the included CR1632 battery should provide years of service for most users. Should your sight fail to power up, remove and replace the battery with a new CR1632 from a reputable manufacturer. Should problems persist please contact Crimson Trace" customer service for additional technical support at 800-442-2406 or email customer@crimsontrace.com.

LENS CARE

The external optics of the CT5-1250 are generally resistant to scratches and common firearm cleaning chemicals. Periodically the optics may become dirty from normal use, Crimson Trace recommends using the included microfiber cloth for cleaning.

FREE BATTERIES FOR LIFE

Your product qualifies for Free Batteries For Life! Product registration required and other terms and conditions apply. For information please visit www.crimsontrace.com/support/free_batteries_ for_life, or call 800-442-2406.

3 YEAR LIMITED WARRANTY

Crimson Trace Corporation (CTC) warrants that this product will be free from defects in materials and workmanship for a period of three years from the date of original retail purchase. Terms and conditions apply. For complete warranty information please visit www.crimsontrace.com/support/ warranty, or contact CTC at the address / telephone number listed on the back of this User Guide.

For warranty service call Customer Service at 800-442-2406, or email customer@crimsontrace.com for a Return Authorization Number (RMA).

ELECTRONIC SIGHTS





BATTERY WARNINGS

WARNING: IF A BATTERY OPERATED ACCESSORY OR ATTACHMENT (I.E. LASER, OPTICAL SIGHT OR FLASH LIGHT, ETC.) IS SUPPLIED OR USED WITH THIS FIREARM, THE FOLLOWING WARNINGS AND INSTRUCTIONS MUST BE ADHERED TO.

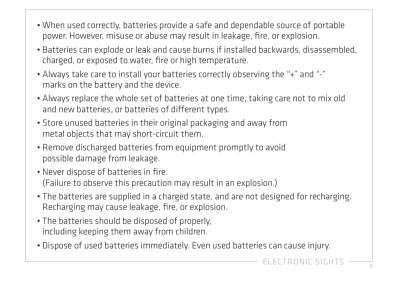
WARNING: KEEP BATTERIES AWAY FROM CHILDREN. THERE IS A CHEMICAL BURN HAZARD ASSOCIATED WITH BATTERIES.

WARNING: IF A NEW OR USED LITHIUM BUTTON/COIN CELL BATTERY IS SWALLOWED OR ENTERS THE BODY, IT CAN CAUSE SEVERE INTERNAL BURNS AND CAN LEAD TO DEATH IN AS LITTLE AS 2 HOURS. ALWAYS COMPLETELY SECURE THE BATTERY COMPARTMENT. IF THE BATTERY COMPARTMENT DOES NOT CLOSE SECURELY, STOP USING THE PRODUCT, REMOVE THE BATTERIES, AND KEEP IT AWAY FROM CHILDREN. IF YOU THINK BATTERIES MIGHT HAVE BEEN SWALLOWED OR PLACED INSIDE ANY PART OF THE BODY, SEEK IMMEDIATE MEDICAL ATTENTION.



CTS-1250

(







۲


Instructions CTS-1250.indd 10



7/17/2020 9:08:26 AM

۲







Instructions CTS-1250.indd 11



7/17/2020 9:08:26 AM

۲